





ETS Plus

All Digital AC Servo Systems









Corporate Information



As a national support prior AC servo system research, development and production base, Estun Automation is devoted to R&D, manufacturing and sales of high-end products in the realm of motion control. We are holding completely with self-owned IPR technology of our AC servo systems which can be applied in CNC machine, textile machine, packing machine, printing machine, electronics manufacturing equipment, industrial robot, manipulator, woodworking machine, robotization production line, electro-hydraulic hybrid-driven and fully electrical injection moulding machine, etc. Now, Estun has established long-term strategy cooperation with many prestigious machine manufacturers and become their first cooperation option for motion control products home and abroad.

Service Network

Hotline

400-025-3336



First-class service guarantee

- Headquartered in Nanjing with rich experience in product design and manufacturing process control, possessing a first-class modern production base
- Offices in Guangdong, Guangxi, Fujian, Jiangxi, Hu'nan, Hubei, Chongqing, Gansu, Shanxi, He'nan, Anhui,
 Zhejiang, Jiangsu, Shandong, Tianjing and Liaoning
- 38 nationwide warranty stations and 2 international repair centers in Poland and USA
- More than 130 authorized domestic and international agencies and system integrators

Professional sales and service teams offer a quick response to customers' needs.

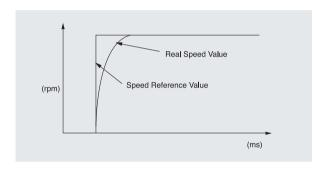
ETS Series Servo Drives

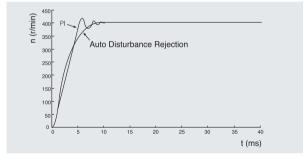
Multi-axis Control

Using a drive driving multi-axis motor at the same time, ETS servo drive makes full use of the processing chip resources, and greatly reduce the installation space. Compared with several sets of single axis servo drive unit, it is highly cost-effective. Particularly in the requirements of multi-axis synchronization, ETS servo drive can achieve better performance than several sets of single axis servo drive unit.



High Performance





Using the industrial grade intelligent power modules and the most updated high speed DSP, ETS servo drive assures 3 times overload capacity and the control requirements of the high speed, high precision. Using current and acceleration feedforward control, instruction smoothing and inertia identification technique, ETS servo drive assures high precision complex algorithm. And monitor real-time overload inertia to adjust gain anytime for better control.

Flexibility

It's available to select the number of axes for ETS servo drive. And each axis equips 50W~1.0kW servo motor. The interfaces are more user-friendly and easy to use.

Communication Interface

Standard CAN bus interfaces are available in ETS servo drive, which makes it easy to get integrated into a distributed control system. Based on Modbus protocols of RS232/RS485 interfaces, the host can be connected up to 32 servo drives for network control. Besides, the host can also communicate with PLC, DCS, intelligent instruments, touch screens, etc., and the centralized monitoring is implemented.



Single Axis Positioning Function

The 16-node single axis positioning function is built inside ETS servo drive, and a touch screen can be connected directly to the RS-232/RS-485 interface on the servo drives, thus the costs go down since an intermediate PLC unit is eliminated. With the touch screen, user may program easily every node's position, speed, acceleration and deceleration time, latency time, start point and stop point, moreover, the above info can be transmitted to the servo drive via RS-232/RS-485 interface. User may select to program absolute values or incremental values and select cycle run or not. User may also use reference point search function and program the go and back speed for reference point search and in addition, it's also available to use external signals for step changes. Actually users may develop own application programs to meet different demands on different occasions.

ESView Communication Software

With special PC softwares available, following functions are achieved:

Parameter management

Fast and convenient operations to parameters of both axes are available, such as editing, transmission, comparison and initialization.

Monitoring

Real time monitoring I/O signals of both axes, current and history alarm records, system status.

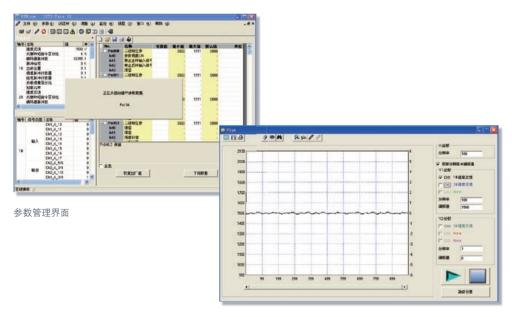
Real time sampling

Real time sampling the curves of position, speed and current facilitates the adjustment and analysis.

Adjusting

Fast adjustment of gains is available.

Simple test is available when there's no position or speed reference input.



实时采样图

Specification Description

ETS Model Servo Drive Rated Output Power Rated Output Power Power Voltage

Sign Specification Sign Specification Sign Specification Sign Specification CAN CANOpen A 200VAC Position G 17/20 Bit Control Serial Encoder (Automatic Identification)

Encoder Interface

Control Style

Notes: Each axis of ETS servo drive equips 50W, 200W, 400W, 750W, 1.0kW servo motor, and assures three times overload capacity.

ETS Model Servo Drive Rated Output Power

Rated Output Power

Rated Output Power

Power Voltage Control Style Encoder Interface

Communication

Communication

Sign Specification Sign Specification Sign Specification Specification A 200VAC Position 17/20 Bit CAN CANOpen Control Serial Encoder (Automatic Identification)

Notes: Each axis of ETS servo drive equips 50W, 200W, 400W, 750W, 1.0kW servo motor, and assures three times overload capacity.



Technical Specification and Model of Servo Drives

	Servo Drive Mo	del	ETS				
	Main Circuit		Three-phase AC200V~230V +10% -15% (50/60Hz)				
Power Supply	Control Circuit		Single-phase AC200V~230V +10% -15% (50/60Hz)				
Control Method			SVPWM				
Feedback			20 bit incremental encoder; 17 bit absolute encoder				
	Ambient / Storage Tempe	erature	0~55°C / -20~85°C				
Operating Conditions	Ambient / Storage Humid	ity	Below 90%RH (Non-condensing)				
	Vibration / Impact Resista	ince	4.9m/s² / 19.6m/s²				
Configration	Rotation Direction		Base Mounted				
	Set Speed	Rotation Direction Selection	Switch the direction by /P-CON				
Speed Control	Reference	Speed Selection	Speed 1 to 7 selection				
	Function	Soft Start Setting	0 to 10s (can be set individually for acceleration and deceleration)				
		Туре	Sign+pulse train, CCW+CW pulse train, or 90° phase difference 2-phase pulse (phase A + phase B)				
		Form	Non-insulated line driver (+5V level), open collector				
Position Control	Reference Pulse	Frequency	x1 multiplier: 4Mpps x2 multiplier: 2Mpps x4 multiplier: 1Mpps Open collector: 200kpps Frequencies drop when the dutues have errors				
	Set Position Reference	Position Setting	Can set 16 position reference				
	Encoder Output Pulses		Phase A, phaseB, phase C: line driver output The number of dividing pulse: 1-16384; Default value: 16384				
		Channels NO.	8 channels				
I/O Signals	Sequence Input	Function	Signal allocations and positive/negative logics can be modified: Servo ON (/S-ON), P control (/P-CON), alarm reset (/ALM-RST), clear error pulse (/CLR), forward run prohibited (P-OT), reverse run prohibited (N-OT), forward torque limit (/P-CL), reverse torque limit (/N-CL)				
		Channels NO.	4 channels				
	Sequence Output	Function	Signal allocations and positive/negative logics can be modified: Positioning completion (/COIN), speed agree detection (/V-CMP), motor rotation detection (/TGON), servo ready (/S-RDY), torque limit detection (/CLT), brake interlock (/BK), encoder C pulse (/PGC), over travel signal (/OT), Over- travel Return-to-Zero Complete(HOME), Servo Enabled motor Excitation				
	Dynamic Brake Functions	s(DB)	Operate during main power OFF, servo alarm, servo OFF or overtravel				
	Protective Functions		Overcurrent, overvoltage, low voltage, overload, regeneration error, overspeed, etc.				
Built-in	Utility Functions		Alarm trace back, JOG operation, Inertia detections, etc.				
Function	Communications		RS-485 communication port, MODBUS protocol; CAN communication port, CANopen protocol;				
	Dienley Fus-ti		Charge x 1, Power x 1, 7-segment LED x 5, Pushbuttons x 5				
	Display Functions		Axis LED x 3				

Model Comparison Table & Cable Models Table

Servo Drive	0.05 EMJ-A5ASA2 PSP-JB24-XX (Incremental) PDP-JB24-XX (Absolute)		Power Cable	Brake Cable	Communication Cable				
	0.05	EMJ-A5ASA2□		PDM-JB18-XX					
	0.1	EMJ-01ASA2□	PDP-JB24-XX	(Without brake) PDMB-JB18-XX (With brake)	(Built in power cable)				
	0.0	EMJ-02ASA2□	PDP-JE24-XX						
	0.2	EMJ-02AFA2□	PBP-JE24-XX						
		EMJ-04ASA2□	PDP-JE24-XX						
	0.4	EMJ-04ASH2□	PDP-JE24-XX						
ETS-1010APG-CAN		EMJ-04AFB2□	PBP-JE24-XX	PDM-JE18-XX	PBK-JE18-XX	USB-RS485			
ETS-101010APG-CAN		EMJ-04AFH2□	PBP-JE24-XX	- DWIGETO XX		(RJ45)			
	0.75	EMJ-08ASB2□	PDP-JE24-XX						
	0.70	EMJ-08AFB2□	PBP-JE24-XX						
	1	EMJ-10ASB2□	PDP-JE24-XX						
	·	EMJ-10AFB2□	PBP-JE24-XX						
		EMG-10ASB2□	PDP-GA24-XX-II	PDM-GA14-XX-II					
	1	EML-10ASB2□		(Without brake)	(Built in power				
		EMG-10AFB2□	PSP-GA24-XX-II	PDMB-GA14-XX-II (With brake)	cable)				
		EML-10AFB2□							

Selecting Peripheral Devices

Servo Drive	Specifications for Internal Regenerative Resistor	Min. Allowable Resistance	Min. Rated Current for Circuit Breaker
ETS-1010APG-CAN ETS-101010APG-CAN	50Ω/60W	25Ω	25A



Servo Motor Specification

EMJ Model

Specification Description

•

EMJ Model Servo Motor Rated Output Power Voltage

wer Encoder

2

4

Designing Shaft End Sequence

Option Parts

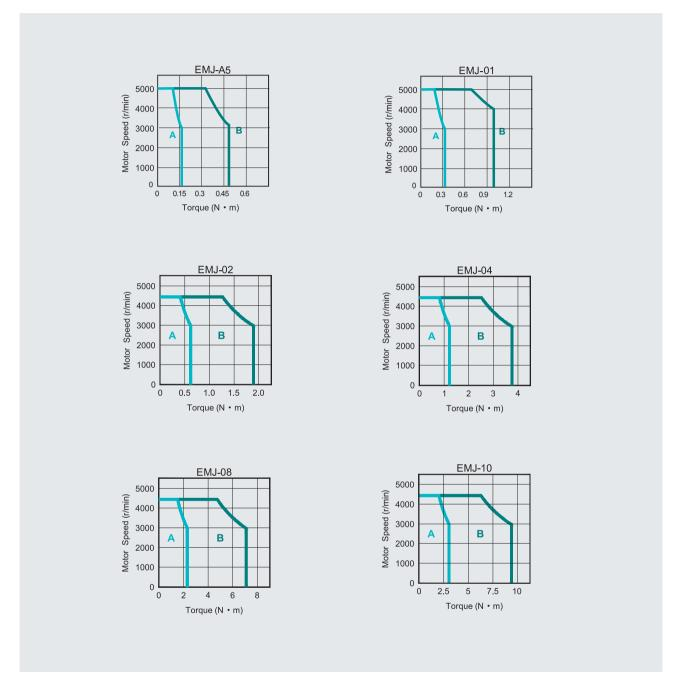
Sign	Spec.	Sign Spec.	Sign	Spec.	Sign Spec.	Sign	Spec.	Sign	Spec.
A5	0.05kW	A 200VAC	F	20 Bit	A,B, Designing H Sequence	2	Flat, With Keys, With	2	With Oil Seal
01	0.1kW			Incremental : Encoder	П софило		Screw	4	With Oil Seal,
02	0.2kW			1048576P/R			Thread		With Brake (DC24V)
04	0.4kW		s	17 Bit Absolute					,
08	0.75kW			Encoder: 131072P/R					
10	1.0kW								

Rated Value and Specification

Voltage					200VAC							
Servo Motor Model	EMJ-	A5ASA□□	01ASA□□	02ASA	04ASA 04ASH 04AFH		08ASB	10ASB 10AFB□□				
Rated Output Power	kW	0.05	0.1	0.2	0	.4	0.75	1.0				
Rated Torque	N·m	0.16	0.32	0.64	1.3	27	2.39	3.18				
Instantaneous Peak Torque	N·m	0.48	0.96	1.91	3.	82	7.16	9.55				
Rated Current	Arms	0.6	1.1	1.4	2	.8	4.0	5.3				
Instantaneous Max Current	Arms	1.7	3.0	4.2	8	.4	12.0	15.9				
Rated Speed	r/min				3000							
Max. Speed	r/min	50	5000 49									
Rotor Moment of Inertia	×10⁴kg·m²	0.019 (0.05)	0.035 (0.052)	0.19 (0.23)	0.31 0.7 (0.35) (0.74)						1.35 (1.47)	1.74 (1.87)
Brake Rated Voltage		DC24V±10%										
Brake Rated Power	W	,	4		7.2	11.5						
Brake Holding Torque	N·m	0.3	318		1.3		3.2					
Encoder		17 bit Absolute Encoder 131072 P/R 20 bit Incremental Encoder 1048576P/R 17 bit Absolute Encoder 131072 P/R										
Insulation Class		F										
Ambient Temperature	9	0 to +40°C	(no freezing)									
Ambient Humidity		20% to 80%	20% to 80% RH (non-condensing)									
Vibration		49m/s ²										
Enclosure		,	Totally Enclosed, Self-cooled, IP65 (Except for shaft opening, when not equipped with oil seal; Except for connectors, when not equipped with waterproof connectors.)									

Note: The values in parentheses are for servo motors with holding brakes.

Torque-Speed Feature



A: Continuous Working Area B: Repeatedly Working Area



EMG Model

Specification Description

EMG Model Servo Motor

Rated Output Power PowerVoltage

Encoder

Designing Sequence Shaft End

Option Parts

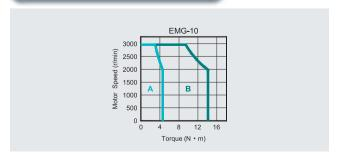
Sign Spec.	Sign Spec.	Sign Spec.	Sign Spec.	Sign Spec.	Sign Spec.
10 1.0kW	A 200VAC	F 20 Bit Incremental : Encoder 1048576P/R S 17 Bit Absolute Encoder: 131072P/R	A,B Designing Sequence	2 Flat, With Keys With Screw Thread	2 With Oil Seal 4 With Oil Seal, With Brake (DC24V)

Rated Value and Specification

Voltage		200VAC
Servo Motor Model	EMG-	10A□B□□
Rated Output Power	kW	1.0
Rated Torque	N⋅m	4.78
Instantaneous Peak Torque	N⋅m	14.3
Rated Current	Arms	5.8
Instantaneous Max. Current	Arms	17.4
Rated Speed	r/min	2000
Max. Speed	r/min	3000
Rotor Moment of Inertia	×10 ⁻⁴ kg·m²	13.2(14.3)
Brake Rated Voltage		DC24V±10%
Brake Rated Power	W	19.5
Brake Holding Torque	N⋅m	12
Encoder		20 bit Incremental Encoder 1048576P/R 17 bit Absolute Encoder 131072 P/R
Insulation Class		F
Ambient Temperature		0 to +40°C (No freezing)
Ambient Humidity		20% to 80% RH (Non-condensing)
Vibration		24.5m/s ²
Enclosure		Totally Enclosed, Self-cooled, IP65 (Except for shaft opening, when not equipped with oil seal.)

Note: The values in parentheses are for servo motors with holding brakes.

Torque-Speed Feature



A: Continuous Working Area

B: Repeatedly Working Area

EML Model

Specification Description

EML- 10

A

F

B

2

4

EML Model Servo Motor

Rated Output Power

PowerVoltage

Encoder Designing Sequence

nce Shaft End

Option Parts

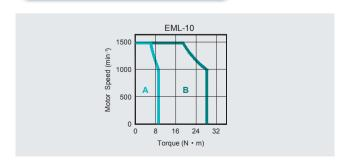
Sign Spec.	Sign Spec.	Sign Spec.	Sign Spec.	Sign Spec.	Sign Spec.
10 1.0kW	A 200VAC	F 20 Bit Incremental : Encoder 1048576P/R	A,B Designing Sequence	2 Flat, With Keys With Screw Thread	With Oil SealWith Oil Seal, With Brake
		S 17 Bit Absolute Encoder: 131072P/R			(DC24V)

Rated Value and Specification

Voltage		200VAC
Servo Motor Model	EML-	10A B
Rated Output Power	kW	1.0
Rated Torque	N.m	9.55
Instantaneous Peak Torque	N.m	28.7
Rated Current	Arms	5.5
Instantaneous Max. Current	Arms	16.5
Rated Speed	r/min	1000
Max. Speed	r/min	1500
Rotor Moment of Inertia	×10 ⁻⁴ kg·m²	23.5(24.6)
Brake Rated Voltage		DC24V±10%
Brake Rated Power	W	19.5
Brake Holding Torque	N·m	12
Encoder		20 bit Incremental Encoder 1048576P/R 17 bit Absolute Encoder 131072 P/R
Insulation Class		F
Ambient Temperature		0 to + 40°C (No freezing)
Ambient Humidity		20 to 80% RH (Non-condensing)
Vibration		24.5m/s ²
Enclosure		Totally Enclosed, Self-cooled, IP65 (Except for shaft opening, when not equipped with oil seal.)

Note: The values in parentheses are for servo motors with holding brakes.

Torque-Speed Feature



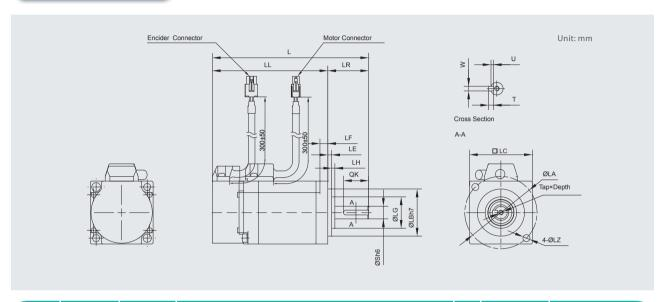
A: Continuous Working Area B: Repeatedly Working Area



Dimension

Servo Drive

EMJ Dimension



Model		LL					mensi					e	Tap×Depth	Key			
EMJ-	-		LR	LH	LG	LE	LF	LC	LA	LB	LZ	3		QK	W	T	U
A5ASA	84.5(120.1)	59.5(95.1)	25	2	20	2.5	5	40	46	30	4.5	8	M3×10L	16	3	3	1.8
01ASA	98.5(134.1)	73.5(109.1)	25	2	20	2.5	5	40	46	30	4.5	8	M3×10L	16	3	3	1.8

Note: The dimension in parentheses are for servo motors with holding brakes.

Power Connector Specification for EMJ-A5/01ASA

• Plug: 172167-1(AMP)

• Pin: 170360-1(AMP)



Pin No.	Signal
1	U
2	V
3	W
4	FG



Power/Brake Connector Specification for EMJ-A5/01ASA

• Plug: 172165-1(AMP)

o Pin: 170360-1(AMP)

Pin No.	Signal	
1	U	
2	V	
3	W	
4	FG	
5	BK1	
6	BK2	

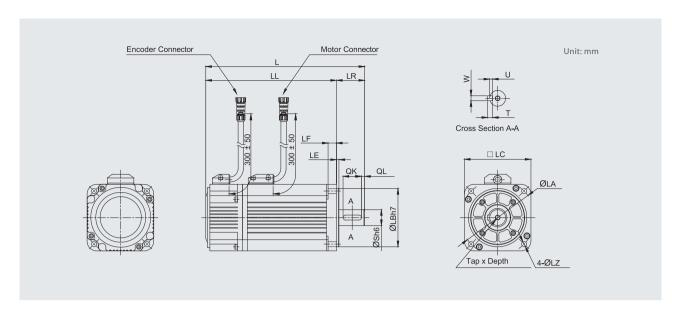
Encoder Connector Specification for EMJ-A5/01ASA

• Plug: 172169-1(AMP)

• Pin: 170359-3(AMP)



Pin No.	Signal	Pin No.	Signal
1	S+	6	PG5V
2	S-	7	PG0V
3	BAT+	8	BAT-
4	-	9	FG
5	-		



Model EMJ-	L				Di	mensi	on			s	TanyDonth	Key							
Model EMJ-	_	LL	LR	LE	LF	LC	LA	LB	LZ	5	Tap×Depth	QK	QL	W	Т	U			
02ASA	154(194)	124(164)																	
02AFA	142(182)	112(152)																	
04AFB	161(201)	131(171)	30		6	60	70	50	5.5	14	M5×10L	16		5	5	3			
04ASA	174(214)	144(184)	30		6	00	70	30	3.5	14	WISKTOL	10	4	5	5	3			
04AFH	172(212)	142(182)		3															
04ASH	182(222)	152(192)		3															
08AFB	173(216)	138(181)																	
08ASB	186(229)	151(194)	35		9	80		70	7	19	MO 451			6	6	3.5			
10AFB	191(234)	156(199)			9	00	90	/0	′	19	M6×15L	22		0	0	3.5			
10ASB	204(247)	169(212)																	

Note: The dimension in parentheses are for servo motors with holding brakes.

Power Connector Specification for EMJ-02/04/08/10AS/F

Encoder Connector Specification for EMJ-02/04/08/10AS



• Plug: CGRSB-4BFMA-SL8001

Pin No.	Signal
1	U
2	٧
3	W
4	FG



• Plug: CGRSD-7BFMA-SL8001

Pin No. Signal			Pin No. Signal					
1	S+		5	PG5V				
2	S-		6	PG0V				
* 3	BAT+		7	FG				
★ 4	BAT-							

Brake Connector Specification for EMJ-02/04/08/10AS/F

• Plug: CGRSB-2BFMA-SL8001



Pin No.	Signal
1	BK1
2	BK2

Encoder Connector Specification for EMJ-02/04/08/10AF

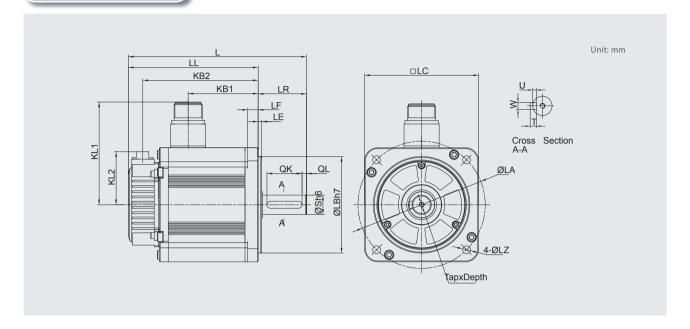
• Plug: CGRSD-7BFMA-SL8001



D' N	0'	D' N	0'
Pin No	o. Signal	Pin No	. Signal
1	S+	5	PG5V
2	S-	6	PG0V
3	MA+	7	FG
4	MA-		



EMG Dimension



Model			VD4	VD0	MI I MI O		KL1 KL2				Di	men	sion				Тар		K	еу		
EMG-	_	LL	KB1	KB2	KLI	KL2	LR	LE	LF	LC	LA	LB	LZ	3	x Depth	QK	QL	W	Т	U		
10□□B	203(245.5)	148(190.5)	80(103.2)	131.5(174)	117	60.5	55	4	12	130	145	110	9	22	M6×20L	40	5	8	7	4		

Note: The dimension in parentheses are for servo motors with holding brakes.

Power/Brake Connector Specification

- Receptacle: MS3102E20-18P
- Plug: MS3108AE20–18S



Pin No.	Signal
Α	_
В	U
С	FG
D	FG
Е	-
F	W
★ G	BK1
★ H	BK2
- 1	V

★ Note: There are no B1, B2 signals in motor without brake.

Encoder Connector Specification

- Receptacle: M-CAN-CM1002-10P
- Plug: M-CAN-CM1008-10S

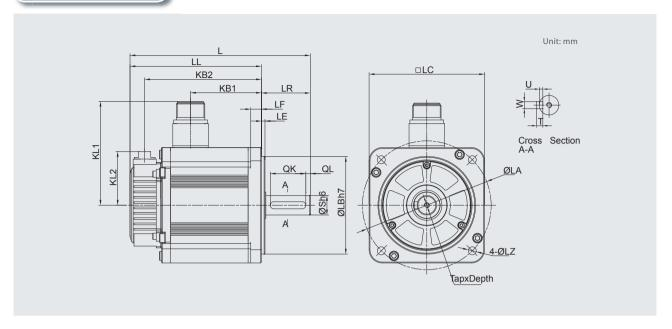


Incremental/Absolute Encoder

Pin No.	Signal
1	S+
2	S-
* 3	BAT+
★4	BAT-
7	PG0V
8	PG5V
10	FG

★ Note: There are no BAT+, BAT- signal in incremental/ single-turn absolute encoder.

EML Dimension



Model		11	KB1	KB2	KI 1	KL1 KL2	Flange side							S	Тар	Key				
EML-	_		its:	NO2				LE	LF	LC	LA	LB	LZ		Depth	QK	QL	W	T	U
10□□B	247(289.5)	192(234.5)	124(147.2)	175.5(218)	117	60.5	55	4	12	130	145	110	9	22	M6×20L	40	5	8	7	4

Note: The dimension in parentheses are for servo motors with holding brakes.

Power/Brake Connector Specification

- Receptacle: HMS3102E20-18P
- Plug: HMS3106AE20-18S



Pin No.	Signal
Α	-
В	U
С	FG
D	FG
Е	-
F	W
★G	BK1
★H	BK2
1	V

 \bigstar Note : There are no B1, B2 signals in motor without brake.

Encoder Connector Specification

- Receptacle: M-CAN-CM1002-10P
- Plug: M-CAN-CM1008-10S



Incremental/Absolute Encoder

Pin No.	Signal
1	S+
2	S-
★ 3	BAT+
* 4	BAT-
7	PG0V
8	PG5V
10	FG

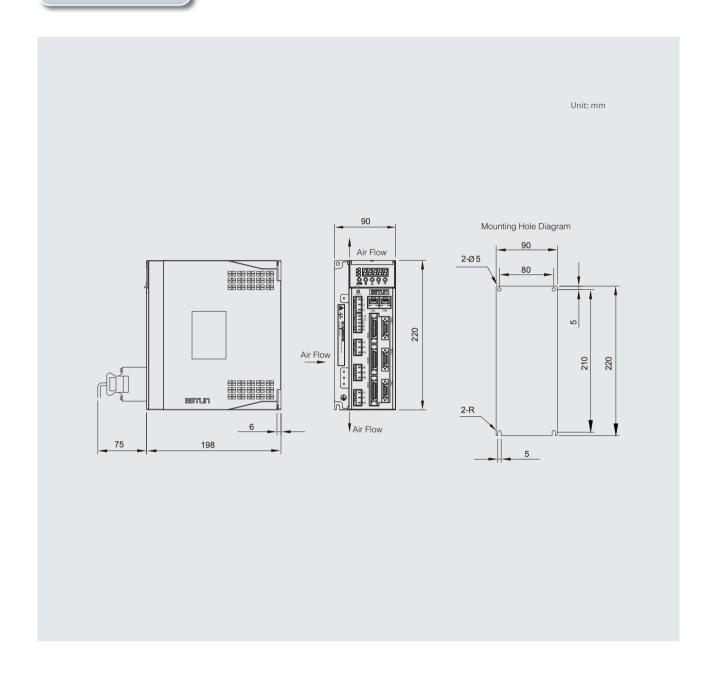
 \bigstar Note : There are no BAT+, BAT- signal in incremental/single-turn absolute encoder.



ETS

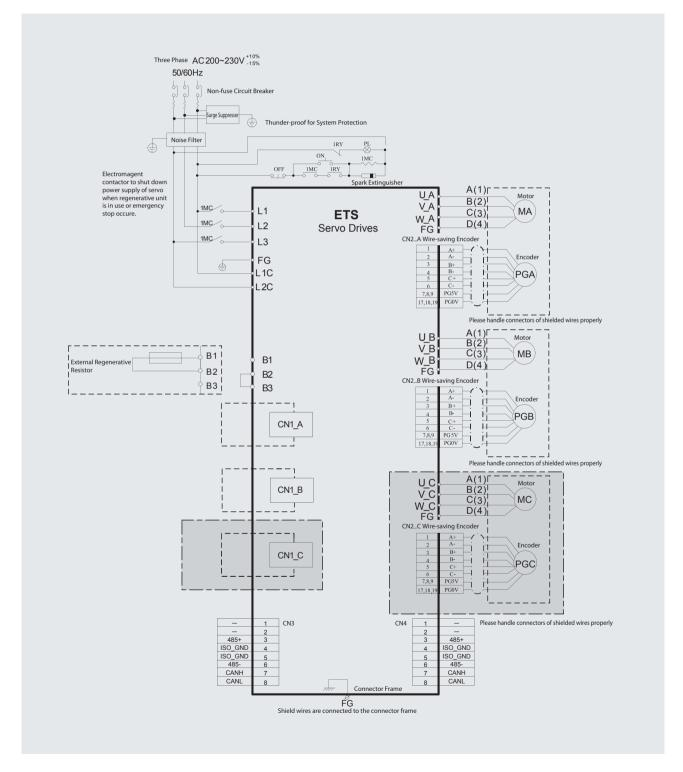
Series Servo Drive Dimension

ETS Dimension



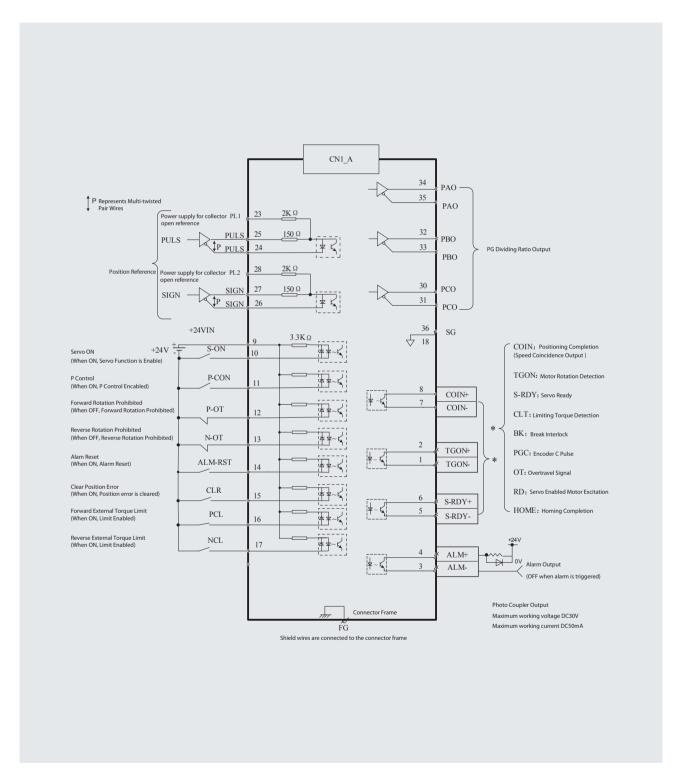
Series Servo Drive Typical Connection Example

ETS Connection Example



Note: ETS two-axis servo drive is not include the gray part.





Note: The wirings of CN1_A、CN1_B、CN1_C are the same.





Mission —We are offering reliability, accuracy and efficiency!

Vision —Enjoy your life from Automation!

Values — Focus, Integrity, Growing together!

ESTUN AUTOMATION TECHNOLOGY CO.,LTD

ADD: 16 Shuige Road, Jiangning Development Zone,

Nanjing 211106, P.R.China

TEL: +86-25-58328505/8507

FAX: +86-25-58328504

http://www.estun.com E-mail: export@estun.com

Local sales dealer:





Version: ETS-1710A

Specifications subject to change without notice.